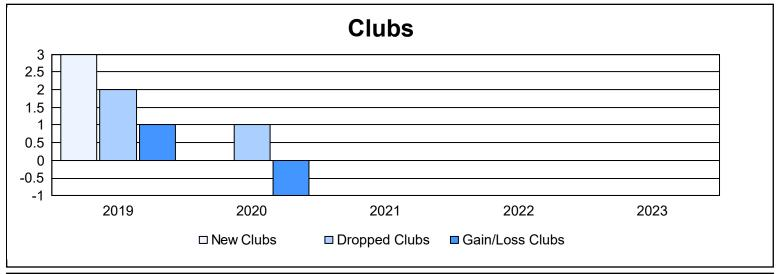
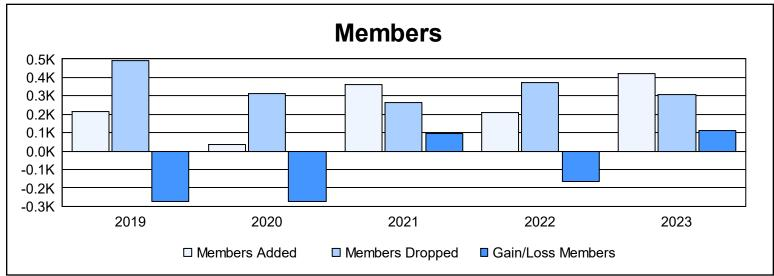
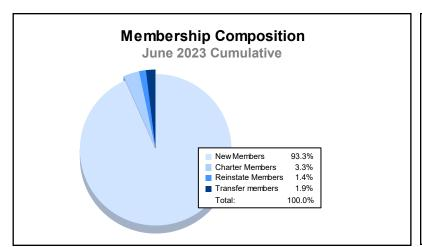
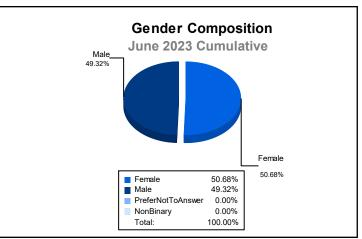
District 385 As of June 2023 Cumulative

Year	New Clubs	Dropped Clubs	Gain/ Loss Clubs	New Members	Charter Members	Reinstate Members	Transfer Members	Total Member Added	Total Members Dropped	Gain/ Loss Members
2018-2019	3	2	1	81	108	7	21	217	489	-272
2019-2020	0	1	-1	0	17	2	19	38	312	-274
2020-2021	0	0	0	293	19	14	33	359	265	94
2021-2022	0	0	0	176	7	7	18	208	373	-165
2022-2023	0	0	0	393	14	6	8	421	307	114
Average	1	1	0	189	33	7	20	249	349	-101









MBR0065 Page 2 of 2 5/10/2024 0:27:53PM